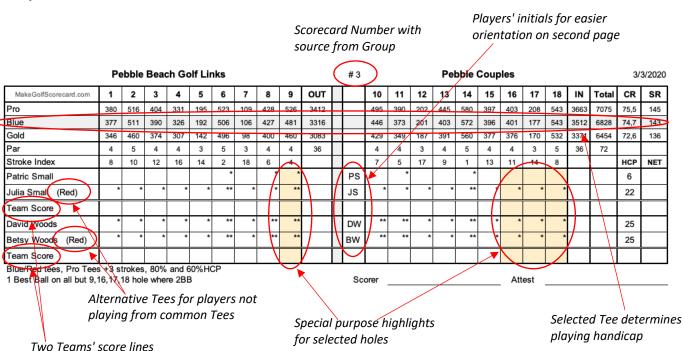
Manual (From Release Version 5.4)

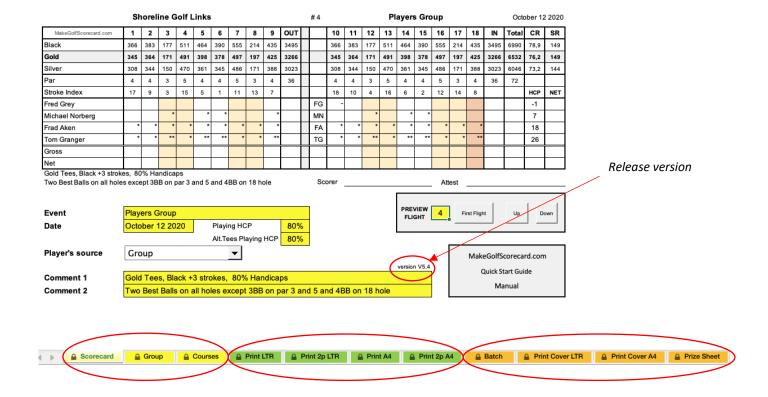
Standard Scorecard

		S	eleci	ted (Golf	Cour	se				corecc ource		-			th	Ev	ent's	. Na	me				Eve	nt's	Date	
	(P	ebble	Bead	ch Go	olf Lin	nks)				(B 1)	(Pla	ayers	Gro	up)			3/3	3/2020	>
	WakeSolfScorecard.com	1	2	3	4	5	6	7	8	9	OUT			10	11	12	13	14	15	16	17	18	IN	Total	CR	SR	
	Blue	377	511	390	326	192	506	106	427	481	3316			446	373	201	403	572	396	401	177	543	3512	6828	74,7	143	
	Gold	346	460	374	307	142	496	98	400	460	3083			429	349	187	391	560	377	376	170	532	3371	6454	72,6	136	
	White	332	428	334	295	130	467	94	373	435	2888	L		409	340	179	372	548	340	368	163	509	3228	6116	71,3	132	
	Par 🛕	4	5	4	4	3	5	3	4	4	36	L		4	4	3	4	5	4	4	3	5	36	72			
	Stroke Index	8	10	12	16	14	2	18	6	4		L		7	5	17	9	1	13	11	14	8			HCP	NET	
	John Batch Y John Batch Z John Batch A1 * * * * * *							-				L	JBY			_									-2		
										*			JBZ					*							4		
	John Batch A1	*	(*	*	*	*	*		*	*		4	JBA	(*	*		*	*	*	*	*	*			16		
	John Batch B1 (White)	**	**	* /	**	**	***	**	**	**	\setminus		JBB	*	*/	**	**	***	**	*	*				39		
	Blue 377 511 390 326 11 Gold 346 460 374 307 1. White 332 428 334 295 11 Par 4 5 4 4 Stroke Index 8 10 12 16 1 John Batch Y John Batch A1 John Batch B1 (White) ** * * * * Gold tees, Blue +3 strokes, 80%HCP 2 BB on par 4, 3BB on par 3 and 5; 4BB 18 hole							Γ													\setminus						
	Net											Γ													7		
(18 hole	•	>						Sc	orer						Att	est						
					\									/								/					
	Tee boxes ident	ifica	ition			\					nber d hole	of I	hand	dicap	stro	okes				Ρl	ayin	g ha	ındic	aps			
						Tv	vo lii	nes f	or te	ext c	omm	en	its														

2-person Team Scorecard



Worksheet structure



There are 3 categories of worksheets, denoted by different colors:

Essential Worksheets

- Used for editing scorecard attributes, players and courses
- Must not be deleted or renamed!
- Printing Worksheets



- Used for printing scorecards with preset formats
- You can rename Worksheets or delete ones that are not being used
- Miscellaneous Worksheets



- Worksheets with supporting functions
- o You can delete Worksheets that are not being used

IMPORTANT: Copy & Paste Functions

MakeGolfSCorecard is using lots of formulas and cell formatting. Overwriting that information may cause tool to not operate properly.

There is really no need to use Copy and Paste function in MakeGolfScorecard. All data can be entered manually or there are built in functions to transfer single or blocks of data.

If you decide on using Copy and Paste anyway, try to use it carefully and you must always use **Paste values** only or **Keep Destination Formatting** options while pasting your data.

Despite the fact that the default Paste function has been preset to paste values only. There are slights differences depending on the computer platform being used to run Excel.

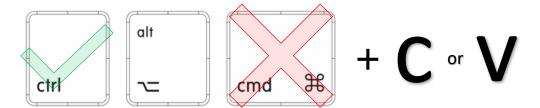
PC Windows

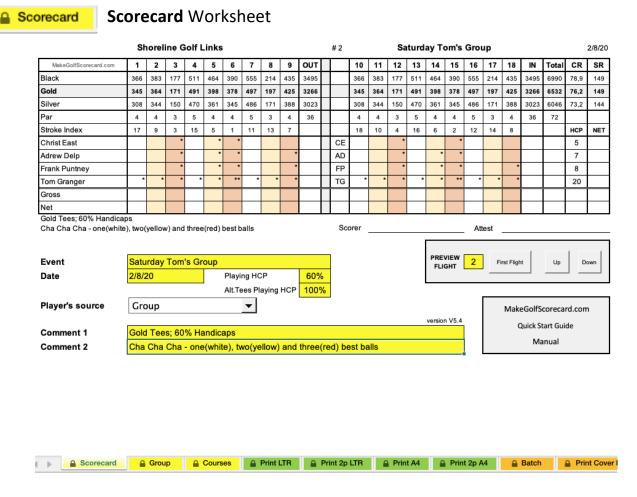
For users running Excel on PC Windows the paste function is now automatically set to Paste values only. You can use standard Ctrl+C and Ctrl+V if needed.

Apple Mac

For users running Excel on Apple Mac the function is set to Control C (Ctrl+C) and Control V (Ctrl+V).

DO NOT USE Command C and Command V shortcuts in Excel running on Apple Mac.





On this worksheet you can edit scorecard's default fields that will be used on all scorecards. You can also preview, print and browse through your finished scorecards from **PREVIEW FLIGHT Submenu**.

Event, Comment 1 and **Comment 2** lines are text fields used to personalize your scorecard.

Date doesn't require any standardized date format entry, but as a regular text field will simply copy the field to scorecards.

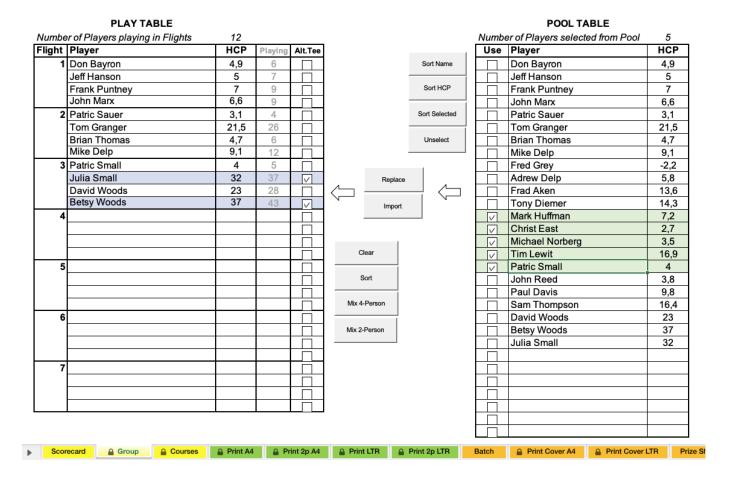
Playing HCP sets what percentage of player's playing handicap will be used on scorecard. 100% HCP equals to full playing handicap as determined by player's handicap and golf course slope and index rating.

Playing HCP2 sets what percentage of playing handicap will be used on scorecard for players playing from alternative tees.

Player's source pop up determines the source of players for scorecards. There are two options – **Group** is being used to feed players from **Group Worksheet** or the other option is to use players from **Batch Worksheet**.

PREVIEW FLIGHT Submenu shows which flight is currently populating the scorecard and buttons First Flight, Up and Down will browse through your set of flights.





POOL Table is the source of up to 30 players in your group. Use this table to add new players, delete players no longer playing in your group or adjust their handicaps.

Use Checkboxes select players for import to **PLAY TABLE** to fill flights. You have the option to create flights manually by selecting and importing each player at the time or select and import all of them with just one click.

Buttons:

- **Sort Name:** sorts all players in **POOL Table** in alphabetical order.
- **Sort HCP:** sorts all players in **POOL Table** with respect to their handicap.
- Sort Selected: sorts all selected players in POOL Table according to their handicap.
- Unselect: clears all checkboxes in POOL Table.
- **Replace:** replaces a player from **PLAY Table** with selected player from **POOL Table**. Click and highlight a player in **PLAY Table** that you want to replace and check **Use Checkbox** of a new alternate player from **POOL Table**. Press **Replace Button** to execute.
- Import: imports selected players from POOL Table to PLAY Table.
- Clear: clears PLAY Table.
- Sort: sorts players in PLAY Table according to their handicaps.

- Mix 4-person: randomly shuffles players in PLAY Table to create equally weighted 4 person flights based on their handicaps. In order to be able to create flights with similar handicap distribution no partial flights should be in PLAY Table before applying the Mix 4-person function.
- Mix 2-person: randomly shuffles players in PLAY Table to create equally weighted 2 person teams in flights based on their handicaps. Even number of players must be in PLAY Table in order this feature can function properly.

PLAY Table Playing Handicap column shows the exact playing handicap calculated from player's handicap and course slope/index rating for selected course and tees.

Players can be also entered to **PLAY Table** individually without using **POOL Table**. In case that there is no need to keep players for future games in **POOL Table**, just enter each player's name and handicap directly to **PLAY Table**.

PLAY TABLE

Numbe	r of Players playing in Flights	12		
Flight	Player	HCP	Playing	Alt.Tee
1	 	4,9	5	
	Patric Sauer	3,1	3	
	Frank Puntney	7	7	
	John Marx	6,6	7	
2	Patric Sauer	3,1	3	
	Tom Granger	21,5	21	
	Brian Thomas	4,7	5	
	Mike Delp	9,1	9	
3	Patric Small	4	4	
	Tom Granger	21,5	21	
	David Woods	23	23	
	Paul Davis	9,8	10	
4				
5				
6				
7				

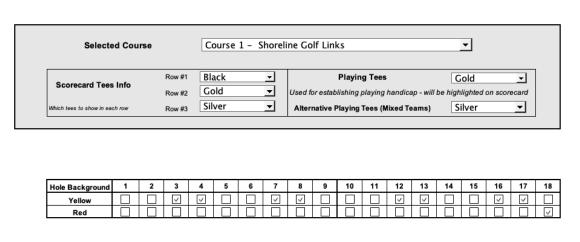
PLAY TABLE

2 F 7 7 E N 7 5 5 5 5 5 5 5 5 5 5 5 5 5 5 5 5 5 5	Don Bayron Jeff Hanson Frank Puntney John Marx Patric Sauer Fom Granger Brian Thomas John Small Julia Small David Woods Betsy Woods	4,9 5 7 6,6 3,1 21,5 4,7 9,1 4 32 23 37	Playing 5 5 7 7 7 3 21 5 9 4 26 23 30	
2 F 7 1 E N	Jeff Hanson Frank Puntney John Marx Patric Sauer Fom Granger Brian Thomas Mike Delp Patric Small Julia Small David Woods	5 7 6,6 3,1 21,5 4,7 9,1 4 32 23	7 7 3 21 5 9 4 26 23	
2 F 7 E N S S F S S S S S S S S S S S S S S S S	John Marx Patric Sauer Fom Granger Brian Thomas Mike Delp Patric Small Julia Small David Woods	6,6 3,1 21,5 4,7 9,1 4 32 23	7 3 21 5 9 4 26 23	
2 F 7 E N S S F S S S S S S S S S S S S S S S S	John Marx Patric Sauer Fom Granger Brian Thomas Mike Delp Patric Small Julia Small David Woods	3,1 21,5 4,7 9,1 4 32 23	3 21 5 9 4 26 23	
3 F J C E	Fom Granger Brian Thomas Mike Delp Patric Small Julia Small David Woods	21,5 4,7 9,1 4 32 23	21 5 9 4 26 23	
3 F J C E	Brian Thomas Mike Delp Patric Small Julia Small David Woods	4,7 9,1 4 32 23	5 9 4 26 23	
3 F 5 E 4	Mike Delp Patric Small Julia Small David Woods	9,1 4 32 23	9 4 26 23	
3 F	Patric Small Julia Small David Woods	4 32 23	4 26 23	
4 4	Julia Small David Woods	32	26 23	
4 4	David Woods	23	23	
4				
4	Betsy Woods	37	30	V
5		1		
5				
5				
5				$\Box\Box$
-				
6				
L				
7				\Box
⊢				\Box
L		I		

Red background highlights players with duplicate entries.

Blue background highlights players playing from the alternative tees. Alternative Tees selection is done in **Courses Worksheet**.





Course 1	Name	Shorelin	ne Golf I	inks																		
	Tees	1	2	3	4	5	6	7	8	9	10	11	12	13	14	15	16	17	18	Total	CR	SR
	Black	366	383	177	511	464	390	555	214	435	366	383	177	511	464	390	555	214	435	6990	78,9	149
	Gold	345	364	171	491	398	378	497	197	425	345	364	171	491	398	378	497	197	425	6532	76,2	149
	Silver	308	344	150	470	361	345	486	171	388	308	344	150	470	361	345	486	171	388	6046	73,2	144
	Copper	299	333	132	436	320	328	449	148	342	299	333	132	436	320	328	449	148	342	5574	77	140
	Jade	272	272	108	400	290	279	405	117	304	272	272	108	400	290	279	405	117	304	4894	71,6	130
	Par	4	4	3	5	4	4	5	3	4	4	4	3	5	4	4	5	3	4	72		
	Stroke Index	17	9	3	15	5	1	11	13	7	18	10	4	16	6	2	12	14	8	ОК		
4 ▶ <u>A</u> S	Scorecard	p 🔓	Cours	es	Prin	t LTR	_≙ F	rint 2p	LTR	_≙ Pr	rint A4	<u></u>	Print 2p	A4	<u></u> B	atch	<u></u>	Print Co	over LT	R	Prin	t Cover A

Select Course Pop up selects which golf course will fill your scorecard.

Scorecard Tees Info Pop ups assigns specific Tees to each of three lines designated for Tee info.

Playing Tees Pop up specifies what tees players are playing from. This Tee will be highlighted on scorecard and slope and index rating will be used to calculate playing handicaps.

Select –Empty— if you want to use your handicaps as playing handicaps without course index adjustment.

Alternative Playing Tees Pop up specifies second set of tees for players playing from Alternative Tees. Names of players playing from this Tee will be altered on scorecard with this alternative tee name and their playing handicap will be adjusted accordingly. Alternative Tees option is set in **Group** or **Batch Worksheet**.

Hole Background Check Boxes will highlight selected holes with two different background colors. Can be used for highlighting specific holes for different game types.

Courses 1 – 10 Tables store all golf course info needed for scorecard. Course name with Tee names and distances of your playing Tees together with par, stroke index and course ratings must be entered in yellow fields.



	PLAY TABLE						BATCH TABLE		
	Number of Players in Sub Batch to Print	24					Total Number of Players in Batch	48	
Flight	Player	HCP	Alt. Tees	Playing HCP			Name	HCP	Alt.Tees (1)
	John Batch Y	-3		-3	•		John Batch A	-3	
	John Batch Z	4		5	Clear PLAY T	ABLE	John Batch B	4	
	John Batch A1	16		20			John Batch C	16	
	John Batch B1	42	1	48			John Batch D	42	
8	John Batch C1	3,8		5			John Batch E	3,8	
	John Batch D1	4,7		6			John Batch F	4,7	
	John Batch E1	3,5		5	Sub Batch	2 ▼	John Batch G	3,5	
	John Batch F1	4,7		6			John Batch H	4,7	
9	John Batch G1	5,3	1	5			John Batch I	5,3	
	John Batch H1	5,4	1	6			John Batch J	5,4	
	John Batch I1	6,6		9			John Batch K	6,6	
	John Batch J1	4,7		6			John Batch L	4,7	
10	John Batch K	7,2		9			John Batch M	7,2	
	John Batch L	7,2		9			John Batch N	7,2	
	John Batch M	2,2		3			John Batch O	2,2	
	John Batch N	4,2		6			John Batch P	4,2	
11	John Batch O	6,1		8			John Batch Q	6,1	
	John Batch P	7,2		9			John Batch R	7,2	
	John Batch Q	6,6		9			John Batch S	6,6	
	John Batch R	3,8		5			John Batch T	3,8	
12	John Batch S	4,7		6			John Batch U	4,7	
	John Batch T	5,9		8			John Batch V	5,9	
	John Batch U	6,7		9			John Batch W	6,7	
	John Batch V	4,2		6			John Batch X	4,2	
							John Batch Y	-3	
							John Batch Z	4	
							John Batch A1	16	
							John Batch B1	42	
							John Batch C1	3,8	
							John Batch D1	4,7	
							John Batch E1	3,5	
							John Batch F1	4,7	
							John Batch G1	5,3	
							John Batch H1	5,4	
	recard Group Gourses	_		Print 2p A4			nt 2p LTR Batch A Print Cov		

Batch worksheet can be used to enter up to 144 players to populate your scorecards.

Player's Source must be switched to Batch in **Scorecard Worksheet** in order to feed players to scorecards from this source!

Enter or paste all your players to **BATCH TABLE**. The counter on top shows total number currently entered players.

All players from **BATCH TABLE** will be automatically copied to **PLAY TABLE** in sub batches of 24 players to fill scorecards. These sub batches are selected by pull down switch. The currently selected sub batch will be outlined in **BATCH TABLE** and will be copied to **PLAY TABLE**. In order to print all players from your batch select sequentially all sub batches, print each sub batch individually and keep repeating until you cover all players.

October 12 2020

78,9 149

HCP NET

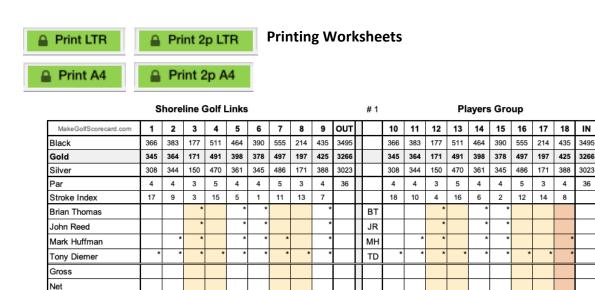
11

Total CR SR

6532 76.2 149

6046 73,2 144

72



Gold Tees, Black +3 strokes, 80% Handicaps			
Two Post Palls on all balas except 2PP on par 2 and 5 and 4PP on 19 bala	Coorer	Attact	

			# 2				PI	ayers	Gro	up			2 2020											
MakeGolfScorecard.com	1	2	3	4	5	6	7	8	9	OUT		10	11	12	13	14	15	16	17	18	IN	Total	CR	SR
Black	366	383	177	511	464	390	555	214	435	3495		366	383	177	511	464	390	555	214	435	3495	6990	78,9	149
Gold	345	364	171	491	398	378	497	197	425	3266		345	364	171	491	398	378	497	197	425	3266	6532	76,2	149
Silver	308	344	150	470	361	345	486	171	388	3023		308	344	150	470	361	345	486	171	388	3023	6046	73,2	144
Par	4	4	3	5	4	4	5	3	4	36		4	4	3	5	4	4	5	3	4	36	72		
Stroke Index	17	9	3	15	5	1	11	13	7			18	10	4	16	6	2	12	14	8			HCP	NET
Christ East			*		*	*					CE			*		*	*						6	
Adrew Delp		*	*		*	*			*		AD			*		*	*			*			9	
Mike Delp		*	*		*	*	*	*	*		MD		*	*		*	*	*		*			13	
Tim Lewit	*	*	**	*	*	**	*	*	*		TL	*	*	*	*	*	**	*	*	*			21	
Gross																								
Net																								
	old Toos Black +3 strakes 90% Handisans Scorecard Group Gourses Print L										Print 2	2p LTR		≙ Priı	nt A4		Print	t 2p A	4	<u></u> B	atch	6	Prin	t Cover

Print LTR Worksheet –for printing scorecards formatted for US Letter paper size.

Print 2p LTR Worksheet – for printing 2-player teams scorecards formatted for US Letter paper size.

Print A4 Worksheet – for printing regular scorecards formatted for A4 paper size.

Print 2p A4 Worksheet – for printing 2-player teams scorecards formatted for A4 paper size.

Printing Worksheets that are not being used can be deleted.

Print by using regular native Excel print function.

From there you can browse through your scorecards, select number of pages and copies to print. There will be two scorecards per page.

You can also from the same Print Menu select print to PDF for saving your scorecards to PDF file.



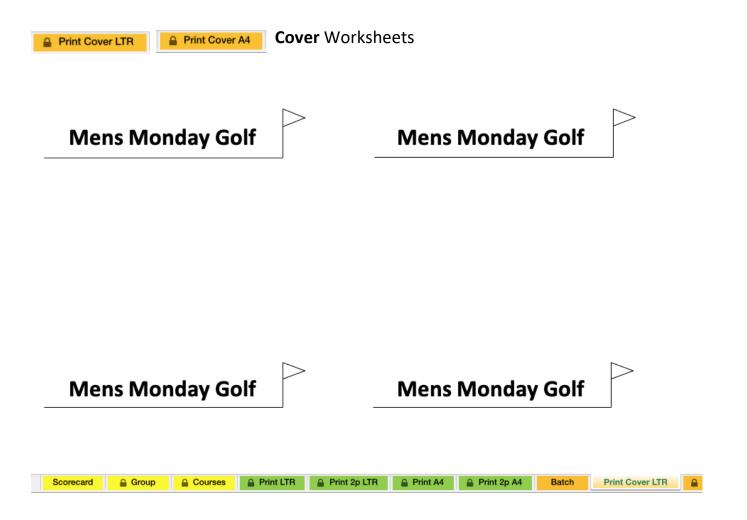
Prize Sheet Worksheet

Players Group 3/3/2020

Flight Player Skins Prize Money Total Hole Don Bayron Name Jeff Hanson 2 Frank Puntney Skins John Marx 3 Patric Sauer Tom Granger 5 Brian Thomas 7 Patric Small 8 9 Julia Small 10 David Woods 11 Betsy Woods 4 12 13 14 15 16 5 17 18 6 Group Scorecard

Print this page to help organize group bets for individual, team results as well as skin's payouts.

Flights will match your scorecards and will be automatically prefilled from your Group **PLAY Table**. Works only in Group mode.



You can use this page to print your Event's name on the Cover (back side) of your scorecard. Just flip your printed scorecard and put it back in the printer. Select matching paper format as used for printing scorecard.

Print Cover LTR Worksheet is formatted for US Letter paper size.

Print Cover A4 Worksheet is formatted for A4 paper size.

Cover Worksheet that is not being used can be deleted to simplify user interface.